#### Harmony Portfolios

momentum global investment management

# Harmony Australian Dollar Growth Fund (Class A-C)

28 February 2025

This is a marketing communication for professional advisors only

## Investment objective\*

The portfolio will be biased to investments in Australia, but could also hold investments outside this country.

The portfolio aims to provide capital growth in Australian dollars but with a reduced level of volatility, via strategic exposures to a wide range of asset classes.

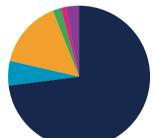
#### Fund performance (Class A)



# Cumulative performance (%) (Class A)

Performance	Mtd	Ytd	1 yr	3 yrs	5 yrs	Since inception
Cumulative	(1.9)	0.6	8.3	11.8	19.5	115.8
Annualised volatility						8.3

## **Strategy allocation**



Equities	73.0%	Fixed income	15.4%
Australasia equity	52.8%	Emerging market debt	3.9%
Asia ex-Japan equity	6.6%	Government bonds	3.1%
North America equity	4.1%	High yield credit	2.1%
United Kingdom equity	3.5%	Investment grade credit	2.0%
Japan equity	2.6%	Asset backed securities	1.7%
Other equity	1.9%	Convertible bonds	1.6%
Europe ex-UK equity	1.5%	Loans	1.0%
Specialist assets	5.6%	Commodities	1.9%
Infrastructure	2.2%	Alternatives	1.1%
Private equity	1.9%	Cash & equivalents	3.0%
Property	1.2%		
Specialist financials	0.2%		

## Lead portfolio managers



Andrew Hardy

Director of Investment

Management



Alex Harvey

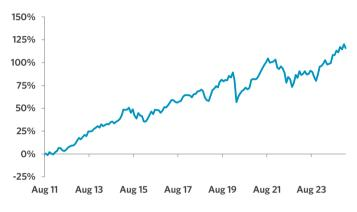
Senior Portfolio Manager

& Investment Strategist



Lorenzo La Posta Portfolio Manager

#### Cumulative returns (Class A - since inception, 12.08.2011)



# Discrete annual performance (%) (Class A)

Feb 24 - 25	Feb 23 - 24	Feb 22 - 23	Feb 21 - 22	Feb 20 - 21
8.3	6.9	(3.4)	5.9	0.9

#### Manager commentary

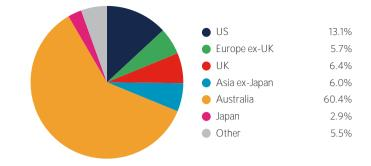
» No changes were made to the portfolio's asset allocation and manager selection.

Important Information - All data sourced from Momentum Global Investment Management, J.P. Morgan SE - Luxembourg Branch. Allocations subject to change. \*There can be no assurance that the Fund will achieve its investment objective. Please refer to the Prospectus for full details of the Fund, its charges, the investment objective and investment policy. All performance data relates to Share Class A. Past performance is not a guide to future performance. Performance is calculated on a total return basis, net of all fees.

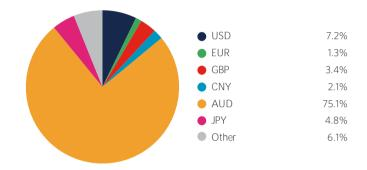
# Portfolio holdings - top 20

Holding	
Candriam Equities L Australia	17.8%
iShares MSCI Australia	17.5%
ASX SPI 200 Index Futures	16.9%
HSBC Global Emerging Market Government Bond Index	3.9%
Prusik Asian Equity Income	3.0%
Cash	3.0%
Robeco QI Emerging Markets Enhanced Index Equities	2.7%
Robeco Multi-Factor Global Equity	2.5%
iShares FTSE 100	2.2%
iShares Global Corporate Bond	2.0%
Australian Government Bonds	2.0%
WisdomTree Core Physical Gold ETC	1.9%
iShares Core S&P 500 ETF	1.9%
Hereford Bin Yuan Greater China	1.7%
TwentyFour Income	1.7%
Redwheel Global Convertibles	1.6%
Morant Wright Fuji Yield	1.3%
Candriam Global High Yield	1.1%
Neuberger Berman Uncorrelated Strategies	1.1%
iShares EUR Govt Bond Climate	1.1%

## **Geographic allocation**



#### **Currency allocation**



Key information	
Investment manager	Momentum Global Investment Management
Currency	AUD
Inception date	12 August 2011
Structure	Part I Luxembourg 2010 Law (UCITS)
Minimum investment	USD 7,500 (AUD equivalent)
Investment horizon	6 years +
MGF AUM	AUD 3,440.3 million
AUD Growth Fund AUM	AUD 24.4 million

Subscriptions/redemptions	Daily	
ISIN A Class	LU0651984360	
ISIN B Class	LU0651984444	
ISIN C Class	LU0651984527	
Price per share (NAV) A Class	AUD 2.0972	
Price per share (NAV) B Class	not yet launched	
Price per share (NAV) C Class	AUD 1.9048	

Important Information - All data sourced from Momentum Global Investment Management, J.P. Morgan SE - Luxembourg Branch. Allocations subject to change. The value of the underlying funds and the income generated from them can go down as well as up and is not guaranteed. Investors may not get back the original amount invested. The value of investments involving exposure to foreign currencies can be affected by currency exchange rate fluctuations. Past performance is not a guide to future performance. Performance is calculated on a total return basis, net of all fees. The Fund is not managed with reference to a benchmark, but its performance may be measured against one. Portfolio holdings include indirect holdings in Momentum GF Global Equity Fund.

This is a marketing communication. This document does not provide all the facts needed to make an informed investment decision. Prior to investing, investors should read the Key information Document (KID) and seek professional investment advice where appropriate. KIDs and the Prospectus are available in English at momentum.co.uk.

Harmony Portfolios are sub-funds of the MGF SICAV, which is domiciled in Luxembourg and regulated by the Commission de Surveillance du Secteur Financier. The fund conforms to the requirements of the European UCITS Directive. Either Momentum Global Investment Management Limited (MGIM) or FundRock Management Company S.A., the management company, may terminate arrangements for marketing under the denotification process in the new Cross-border Distribution Directive (Directive EU) 2019/1160. This financial promotion is issued by MGIM, who is the Investment manager, Promoter and Distributer for the MGF SICAV. MGIM is registered in England and Wales No. 03733094. Registered Office: The Rex Building, 62 Queen Street, London EC4R 1EB. MGIM is authorised and regulated by the Financial Conduct Authority No. 232357.