Harmony Portfolios

Harmony Australian Dollar Growth Fund (Class J)

31 January 2025

This is a marketing communication for professional advisors only

Investment objective*

The portfolio will be biased to investments in Australia, but could also hold investments outside this country.

The portfolio aims to provide capital growth in Australian dollars but with a reduced level of volatility, via strategic exposures to a wide range of asset classes.

Fund performance**

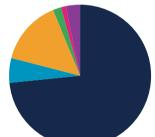


Cumulative performance (%)**

Performance	Mtd	Ytd	1 yr	3 yrs	5 yrs	Since inception
Cumulative	2.7	2.7	12.4	14.5	18.5	134.3
Annualised volatility						8.3

Strategy allocation

E



73.4%	Fixed income	
53.3%	Emerging market debt	3.8%
6.6%	Government bonds	2.9%
4.1%	Investment grade credit	2.0%
3.4%	High yield credit	2.0%
2.6%	Asset backed securities	1.6%
1.9%	Convertible bonds	1.5%
1.5%	Loans	1.0%
5.6%	Commodities	1.9%
2.2%	Alternatives	1.1%
1.9%	Cash & equivalents	3.2%
1.2%		
0.2%		
	53.3% 6.6% 4.1% 3.4% 2.6% 1.9% 1.5% 5.6% 2.2% 1.9% 1.2%	53.3%Emerging market debt6.6%Government bonds4.1%Investment grade credit3.4%High yield credit2.6%Asset backed securities1.9%Convertible bonds1.5%Loans5.6%Commodities2.2%Alternatives1.9%Cash & equivalents1.2%

Lead portfolio managers



Andrew Hardy

Director of Investment

Management



Alex Harvey

Senior Portfolio Manager

& Investment Strategist

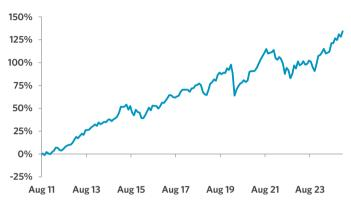


momentum

global investment management

Lorenzo La Posta Portfolio Manager

Cumulative returns (since Fund inception, 12.08.2011) **



Discrete annual performance (%)**

Jan 24 - 25	Jan 23 - 24	Jan 22 - 23	Jan 21 - 22	Jan 20 - 21
12.4	3.5	(1.6)	7.4	(3.7)

Manager commentary

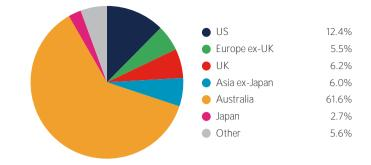
» No changes were made to the portfolio's asset allocation and manager selection.

Important Information - All data sourced from Momentum Global Investment Management, J.P. Morgan SE - Luxembourg Branch. Allocations subject to change. *There can be no assurance that the Fund will achieve its investment objective. Please refer to the Prospectus for full details of the Fund, its charges, the investment objective and investment policy. **Performance figures, prior to the Inception date of the Class J share and where the Class J share is not active, have have been simulated to reflect its lower fees by adjusting the Harmony Australian Dollar Growth Fund Class A share's past performance. The simulated performance is based on the performance of the longest track record share class since the fund launch. Past performance is not a guide to future performance. Performance is calculated on a total return basis, net of all fees.

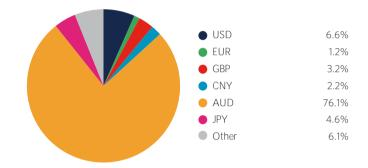
Portfolio holdings - top 20

Holding	
iShares MSCI Australia	17.8%
ASX SPI 200 Index Futures	17.5%
Candriam Equities L Australia	17.4%
HSBC Global Emerging Market Government Bond Index	3.8%
Cash	3.2%
Prusik Asian Equity Income	2.8%
Robeco QI Emerging Markets Enhanced Index Equities	2.6%
Robeco Multi-Factor Global Equity	2.5%
iShares FTSE 100	2.1%
iShares Global Corporate Bond	2.0%
Hereford Bin Yuan Greater China	2.0%
Australian Government Bonds	1.9%
iShares Core S&P 500 ETF	1.9%
WisdomTree Core Physical Gold ETC	1.9%
TwentyFour Income	1.6%
Redwheel Global Convertibles	1.5%
Morant Wright Fuji Yield	1.2%
Candriam Global High Yield	1.1%
Neuberger Berman Uncorrelated Strategies	1.1%
iShares EUR Govt Bond Climate	1.0%

Geographic allocation



Currency allocation



Key information	
Investment manager	Momentum Global Investment Management
Currency	AUD
Inception date (Fund)	12 August 2011
Inception date (Class J)	20 February 2020
Structure	Part I Luxembourg 2010 Law (UCITS)

Minimum investment	USD 7,500 (AUD equivalent)
Investment horizon	6 years +
Subscriptions/redemptions	Daily
ISIN	LU2062918185
Price per share (NAV)	not currently active

Important Information - All data sourced from Momentum Global Investment Management, J.P. Morgan SE - Luxembourg Branch. Allocations subject to change. The value of the underlying funds and the income generated from them can go down as well as up and is not guaranteed. Investors may not get back the original amount invested. The value of investments involving exposure to foreign currencies can be affected by currency exchange rate fluctuations. Past performance is not a guide to future performance. Performance is calculated on a total return basis, net of all fees. The Fund is not managed with reference to a benchmark, but its performance may be measured against one. Portfolio holdings include indirect holdings in Momentum GF Global Equity Fund.

This is a marketing communication. This document does not provide all the facts needed to make an informed investment decision. Prior to investing, investors should read the Key information Document (KID) and seek professional investment advice where appropriate. KIDs and the Prospectus are available in English at momentum.co.uk.

Harmony Portfolios are sub-funds of the MGF SICAV, which is domiciled in Luxembourg and regulated by the Commission de Surveillance du Secteur Financier. The fund conforms to the requirements of the European UCITS Directive. Either Momentum Global Investment Management Limited (MGIM) or FundRock Management Company S.A., the management company, may terminate arrangements for marketing under the denotification process in the new Cross-border Distribution Directive (Directive EU) 2019/1160. This financial promotion is issued by MGIM, who is the Investment manager, Promoter and Distributer for the MGF SICAV. MGIM is registered in England and Wales No. 03733094. Registered Office: The Rex Building, 62 Queen Street, London EC4R 1EB. MGIM is authorised and regulated by the Financial Conduct Authority No. 232357.