Harmony Portfolios

Harmony Cautious Income Fund (Class D EUR Acc)

31 December 2024

This is a marketing communication for professional advisors only

Investment objective*

The portfolio aims to deliver a stable level of income of 3-4% per annum whilst still maintaining the capital value, via strategic exposures to a wide range of global asset classes.

Lead portfolio managers



Andrew Hardy

Director of Investment

Management

35%

30%

25%

20%

15%

10%

5%

0%

Mar 20



Alex Harvey

Senior Portfolio Manager

& Investment Strategist

Fund

Cumulative returns (since inception, 24.03.2020)



momentum

global investment management

Lorenzo La Posta Portfolio Manager

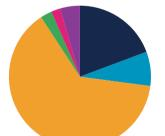
Mar 24



Cumulative performance (%)

Performance	Mtd	Ytd	1 yr	3 yrs	5 yrs	Since inception
Cumulative	(1.6)	0.6	0.6	(11.0)	-	15.2
Annualised volatility						7.5

Strategy allocation



Equities	19.3%	Fixed income	63.7%
North America equity	8.9%	Government bonds	26.7%
United Kingdom equity	2.7%	Investment grade credit	17.1%
Japan equity	2.3%	Inflation-linked bonds	6.1%
Asia ex-Japan equity	2.1%	Emerging market debt	6.0%
Europe ex-UK equity	1.9%	Asset backed securities	3.3%
Australasia equity	1.0%	High yield credit	3.0%
Other equity	0.4%	Loans	1.5%
Specialist assets	7.8%	Commodities	2.6%
Infrastructure	4.2%	Alternatives	2.1%
Property	2.8%	Cash & equivalents	4.5%
Specialist financials	0.5%		
Private equity	0.5%		

Dec 23 - 24 Dec 22 - 23 Dec 21 - 22

Discrete annual performance (%)

Mar 21

Dec 23 - 24	Dec 22 - 25	Dec 21 - 22	Dec 20 - 21	Dec 19 - 20
0.6	1.5	(12.8)	6.4	-

Mar 22

Mar 23

Manager commentary

- In December, portfolio activity was elevated as interesting opportunities as well as new risks presented themselves.
- » Firstly, we were of the view that markets were underestimating the stickiness of inflation and both inflation expectations and bond yields were going to move higher in the coming weeks. So, within government bonds, we shifted some exposure from long duration bonds to the central part of the yield curve, lowering the average maturity of our bond allocation and being less exposed to the risk of rising bond yields, whilst also increasing allocation to inflation-linked bonds (US TIPS).
- The net result, was a reduction in cash, which we had been holding onto in the previous months whilst waiting for the right opportunity to spend it.

 1.0%
 High yield credit
 3.0%

 0.4%
 Loans
 1.5%

 7.8%
 Commodities
 2.6%

 4.2%
 Alternatives
 2.1%

 2.8%
 Cash & equivalents
 4.5%

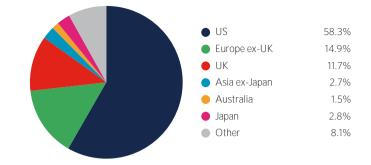
Important Information - All data sourced from Momentum Global Investment Management, J.P. Morgan SE - Luxembourg Branch, Bloomberg Finance L.P. Allocations subject to change. *There can be no assurance that the Fund will achieve its investment objective. Please refer to the Prospectus for full details of the Fund, its charges, the investment objective and investment policy. Performance is calculated on a total return basis, unless otherwise stated. Past performance is not a guide to future performance.

Portfolio holdings - top 20

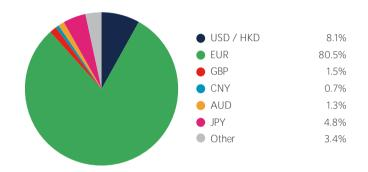
Holding	
US Treasury Bonds	16.8%
Direct Investment Grade Credit [*]	9.2%
iShares Global Corporate Bond	7.9%
US TIPS	6.1%
HSBC Global Emerging Market Government Bond Index	6.0%
iShares EUR Govt Bond Climate	6.0%
Cash	4.5%
UK Gilts	3.9%
TwentyFour Income	3.3%
IFSL Evenlode Global Income	3.0%
Robeco QI Global Conservative Equities	3.0%
Robeco Multi-Factor Global Equity	2.8%
WisdomTree Core Physical Gold ETC	2.6%
Neuberger Berman Uncorrelated Strategies	2.1%
Prusik Asian Equity Income	2.0%
Momentum Real Assets Growth & Income	1.8%
Morant Wright Fuji Yield	1.8%
Candriam Global High Yield	1.6%
Sequoia Economic Infrastructure Income	1.5%
iShares Developed Real Estate Index	1.5%

Key information Momentum Global Investment Management Investment manager FUR Currency 24 March 2020 Inception date Structure Part I Luxembourg 2010 Law (UCITS) Minimum investment USD 7,500 (EUR equivalent) Investment horizon 4 years +

Geographic allocation



Currency allocation



MGF AUM	EUR 3,264.3 million
Cautious Income Fund AUM	EUR 19.6 million
Subscriptions/redemptions	Daily
ISIN	LU1926195568
Price per share (NAV)	EUR 1.1518

Deferred Subscription Charge - Class D only

The Fund is permitted to make a charge on the sale of Shares to an investor of 5 per cent of the amount subscribed. The amount of this charge is paid by the Fund at the time of the subscription and is deferred and amortised over a 5-year period. Shareholders of Share Class D see the cost of this charge reflected in a decreased Net Asset Value price of Share Class D.

Should an investor redeem before the 5-year period has elapsed, the Fund is permitted to deduct the remainder of the Deferred Subscription Charge from the redemption proceeds for the benefit of the relevant Fund. The remaining charge will be calculated on a first in, first out basis and pro-rata dependent upon the number of Shares redeemed

Charges will be applied to the redemption proceeds as below:

»	Within one year of initial subscription	5%
»	Between 1 & 2 years of initial subscription	4%

»	Between	18	2	years of in	itial subs	scription	
---	---------	----	---	-------------	------------	-----------	--

- » Between 2 & 3 years of initial subscription
- » Between 3 & 4 years of initial subscription
- » Between 4 & 5 years of initial subscription
- » After 5 years of initial subscription No charge

At the end of the month following the five-year anniversary of the original subscription, once the initial charge is repaid in full to the Fund, any remaining shareholding will be automatically converted to Share Class A.

3%

2%

1%

Please refer to the Deferred Subscription Charge section of the prospectus for further details.

Important Information - All data sourced from Momentum Global Investment Important Information - All data sourced from Momentum Global Investment Management, J.P. Morgan SE - Luxembourg Branch, Bloomberg Finance L.P. Allocations subject to change. The value of the underlying funds and the income generated from them can go down as well as up and is not guaranteed. Investors may not get back the original amount invested. The value of investments involving exposure to foreign currencies can be affected by currency exchange rate fluctuations. Past performance is not a guide to future performance. Performance is calculated on a total return basis, net of all fees. The Fund is not managed with reference to a benchmark, but its performance may be measured against one. AManaged internally within Momentum's investment team. Full list of investments available on request.

This is a marketing communication. This document does not provide all the facts needed to make an informed investment decision. Prior to investing, investors should read the Key information Document (KID) and seek professional investment advice where appropriate. KIDs and the Prospectus are available in English at momentum.co.uk.

Harmony Portfolios are sub-funds of the MGF SICAV, which is domiciled in Luxembourg and regulated by the Commission de Surveillance du Secteur Financier. The fund conforms to the requirements of the European UCITS Directive. Either Momentum Global Investment Management Limited (MGIM) or FundRock Management Company S.A., the management company, may terminate arrangements for marketing under the denotification process in the new Cross-border Distribution Directive (Directive EU) 2019/1160. This financial promotion is issued by MGIM, who is the Investment manager, Promoter and Distributer for the MGF SICAV. MGIM is registered in England and Wales No. 03733094. Registered Office: The Rex Building, 62 Queen Street, London EC4R 1BB. MGIM is authorised and regulated by the Financial Conduct Authority No. 232357.

momentum