

# Harmony Cautious Income Fund (Class J GBP Acc)

31 December 2024

This is a marketing communication for professional advisors only

# Investment objective\*

The portfolio aims to deliver a stable level of income of 3-4% per annum whilst still maintaining the capital value, via strategic exposures to a wide range of global asset classes.

### Lead portfolio managers



Andrew Hardy Director of Investment Management



Senior Portfolio Manager & Investment Strategist



Lorenzo La Posta Portfolio Manager

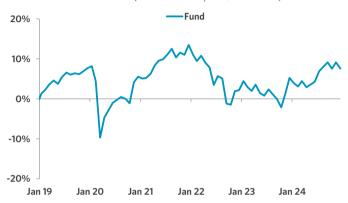
# Fund performance\*\*



#### Cumulative performance (%)\*\*

Performance	Mtd	Ytd	1 yr	3 yrs	5 yrs	Since inception
Cumulative	(1.4)	2.2	2.2	(5.2)	(0.1)	7.6
Annualised volatility						8.7

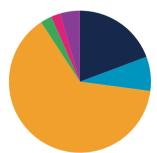
#### Cumulative returns (since Fund inception, 17.01.2019) \*\*



#### Discrete annual performance (%)\*

Dec 23 - 24	Dec 22 - 23	Dec 21 - 22	Dec 20 - 21	Dec 19 - 20
2.2	3.0	(9.9)	7.5	(2.0)

#### Strategy allocation



Equities	19.3%
North America equity	8.9%
United Kingdom equity	2.7%
Japan equity	2.3%
Asia ex-Japan equity	2.1%
Europe ex-UK equity	1.9%
Australasia equity	1.0%
Other equity	0.4%
Specialist assets	7.8%
Infrastructure	4.2%
Property	2.8%
Specialist financials	0.5%
Private equity	0.5%

Fixed income	63.7%
Government bonds	26.7%
Investment grade credit	17.1%
Inflation-linked bonds	6.1%
Emerging market debt	6.0%
Asset backed securities	3.3%
High yield credit	3.0%
Loans	1.5%
Commodities	2.6%
Alternatives	2.1%
Cash & equivalents	4.5%

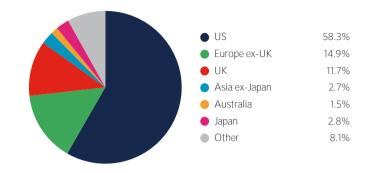
#### Manager commentary

- » In December, portfolio activity was elevated as interesting opportunities as well as new risks presented themselves.
- » Firstly, we were of the view that markets were underestimating the stickiness of inflation and both inflation expectations and bond yields were going to move higher in the coming weeks. So, within government bonds, we shifted some exposure from long duration bonds to the central part of the yield curve, lowering the average maturity of our bond allocation and being less exposed to the risk of rising bond yields, whilst also increasing allocation to inflation-linked bonds (US TIPS).
- The net result, was a reduction in cash, which we had been holding onto in the previous months whilst waiting for the right opportunity to spend it.

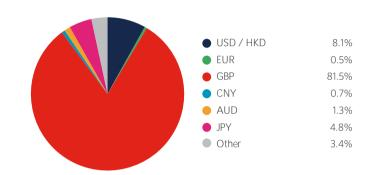
# Portfolio holdings - top 20

Holding	
US Treasury Bonds	16.8%
Direct Investment Grade Credit <sup>a</sup>	9.2%
iShares Global Corporate Bond	7.9%
US TIPS	6.1%
HSBC Global Emerging Market Government Bond Index	6.0%
iShares EUR Govt Bond Climate	6.0%
Cash	4.5%
UK Gilts	3.9%
TwentyFour Income	3.3%
IFSL Evenlode Global Income	3.0%
Robeco QI Global Conservative Equities	3.0%
Robeco Multi-Factor Global Equity	2.8%
WisdomTree Core Physical Gold ETC	2.6%
Neuberger Berman Uncorrelated Strategies	2.1%
Prusik Asian Equity Income	2.0%
Momentum Real Assets Growth & Income	1.8%
Morant Wright Fuji Yield	1.8%
Candriam Global High Yield	1.6%
Sequoia Economic Infrastructure Income	1.5%
iShares Developed Real Estate Index	1.5%

# **Geographic allocation**



# **Currency allocation**



Key information	
Investment manager	Momentum Global Investment Management
Currency	GBP
Inception date (Fund)	17 January 2019
Inception date (Class J)	12 November 2021
Structure	Part I Luxembourg 2010 Law (UCITS)

Minimum investment	USD 7,500 (GBP equivalent)
Investment horizon	4 years +
Subscriptions/redemptions	Daily
ISIN	LU2049051266
Price per share (NAV)	GBP 0.9535

Important Information - All data sourced from Momentum Global Investment Management, J.P. Morgan SE - Luxembourg Branch, Bloomberg Finance L.P. Allocations subject to change. The value of the underlying funds and the income generated from them can go down as well as up and is not guaranteed. Investors may not get back the original amount invested. The value of investments involving exposure to foreign currencies can be affected by currency exchange rate fluctuations. Past performance is not a guide to future performance. Performance is calculated on a total return basis, net of all fees. The Fund is not managed with reference to a benchmark, but its performance may be measured against one. \*Managed internally within Momentum's investment team. Full list of investments available on request.

This is a marketing communication. This document does not provide all the facts needed to make an informed investment decision. Prior to investing, investors should read the Key information Document (KID) and seek professional investment advice where appropriate. KIDs and the Prospectus are available in English at momentum.co.uk.

Harmony Portfolios are sub-funds of the MGF SICAV, which is domiciled in Luxembourg and regulated by the Commission de Surveillance du Secteur Financier. The fund conforms to the requirements of the European UCITS Directive. Either Momentum Global Investment Management Limited (MGIM) or FundRock Management Company S.A., the management company, may terminate arrangements for marketing under the denotification process in the new Cross-border Distribution Directive (Directive EU) 2019/1160. This financial promotion is issued by MGIM, who is the Investment manager, Promoter and Distributer for the MGF SICAV. MGIM is registered in England and Wales No. 03733094. Registered Office: The Rex Building, 62 Queen Street, London EC4R 1EB. MGIM is authorised and regulated by the Financial Conduct Authority No. 232357.