

# Harmony Cautious Income Fund (Class E GBP Acc)

30 September 2024

This is a marketing communication for professional advisors only

## Investment objective\*

The portfolio aims to deliver a stable level of income of 3-4% per annum whilst still maintaining the capital value, via strategic exposures to a wide range of global asset classes.

#### Manager commentary

- » In September, markets were all about central banks as the long awaited first cut by the Federal Reserve came. Equities saw a correction in the first week, but mostly recovered ground and ended the month in positive territory. In local currency terms, the US outperformed, Europe was about flat, and UK and Japan were slightly negative. Global bonds ended the month in positive territory, and gold was once again the best performer. Property and infrastructure also delivered strong gains, ahead of global equities. The notable market development was the surprise policy announcement from the People's Bank of China, that with strong monetary and fiscal stimuli spurred an aggressive rally in local equities, just before month end.
- » Against this backdrop, we left the portfolios' asset allocation roughly unchanged. The only significant manager selection change was the exit from the Jupiter Emerging Market Bond fund, as the PM and two key senior members left the team, leaving us with no conviction in the strategy. The proceeds were reinvested in a combination of the HSBC Emerging Market Debt fund and a new investment in a high yield strategy, that will be discussed next month.

# Cumulative returns (since inception, 17.01.2019)



# **Fund performance**



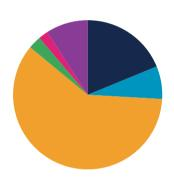
# **Cumulative performance (%)**

Mtd	Ytd	1 yr	3 yrs	5 yrs	Since inception
1.0	3.6	9.0	(1.6)	1.8	8.2

# Discrete annual performance (%)

Sep 23 - 24	Sep 22 - 23	Sep 21 - 22	Sep 20 - 21	Sep 19 - 20	Annualised volatility
9.0	1.1	(10.6)	10.2	(6.2)	8.9

## Strategy allocation



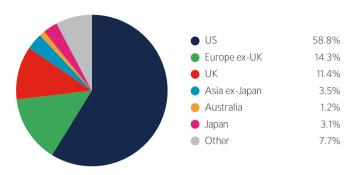
Equities	18.8%
North America equity	7.4%
Asia ex-Japan equity	3.4%
United Kingdom equity	2.9%
Japan equity	2.5%
Europe ex-UK equity	1.4%
Australasia equity	0.8%
Other equity	0.4%
Specialist assets	7.1%
Infrastructure	3.8%
Property	2.6%
Specialist financials	0.4%
Private equity	0.4%
	60.1%
Government bonds	21.7%
Investment grade credit	19.7%
Inflation-linked bonds	7.0%
Emerging market debt	4.7%
Asset backed securities	3.2%
Loans	2.1%
High yield credit	1.7%
Commodities	2.8%
Alternatives	2.1%
Cash & equivalents	9.1%

Important Information - All data sourced from Momentum Global Investment Management, J.P. Morgan SE - Luxembourg Branch, Bloomberg Finance L.P. Allocations subject to change. \*There can be no assurance that the Fund will achieve its investment objective. Please refer to the Prospectus for full details of the Fund, its charges, the investment objective and investment policy. Performance is calculated on a total return basis, unless otherwise stated. Past performance is not a guide to future performance.

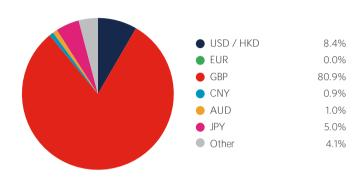
#### **Portfolio holdings**

1 of Clotto Holdings	
Equities	18.8%
Prusik Asian Equity Income	3.7%
Robeco QI Global Conservative Equities	3.6%
Robeco Multi-Factor Global Equity	2.5%
IFSL Evenlode Global Income	2.5%
Morant Wright Fuji Yield	2.1%
UK Direct Equities⁴	1.5%
Morgan Stanley Global Sustain	0.9%
Jennison Global Equity Opportunities	0.7%
Artisan Global Value	0.3%
Hotchkis & Wiley Global Value	0.3%
Paradice Global SMID Cap	0.2%
Granahan US Focused Growth	0.2%
Rainier International SMID Cap Growth	0.1%
Reckitt Benckiser Group	0.1%
Contrarius Global Equity Specialist assets	0.1% 7.1%
Momentum Real Assets Growth & Income	1.5%
First Sentier Responsible Listed Infrastructure	1.0%
iShares Developed Real Estate Index	1.0%
AFW UK RFIT	1.0%
JLEN Environmental Assets Group	0.6%
Cordiant Digital Infrastructure	0.6%
Digital 9 Infrastructure	0.4%
Gore Street Energy Storage	0.4%
International Public Partnerships	0.2%
Life Science REIT	0.2%
Greencoat UK Wind	0.2%
Fixed Income	60.1%
iShares Global Corporate Bond	9.9%
Direct Investment Grade Credit <sup>4</sup>	9.8%
US TIPS	7.0%
iShares EUR Govt Bond Climate	5.9%
US Treasury Bonds	5.9%
HSBC Global Emerging Market Government Bond Index	4.7%
UK Gilts	4.2%
US Treasury Bond 4.25% 28/02/31	3.2%
TwentyFour Income	3.2%
US Treasury Bond 4.25% 15/02/54	2.5%
Sequoia Economic Infrastructure Income	2.1%
Jupiter Financials Contingent Capital	1.7%
Commodities WisdomTree Core Physical Gold ETC	2.8% 2.8%
Alternatives	2.8%
Neuberger Berman Uncorrelated Strategies	2.1%
Cash & equivalents	9.1%
Cash	9.1%
Oubil	7.170

## **Geographic allocation**



#### **Currency allocation**



Key information	
Investment manager	Momentum Global Investment Management
Currency	GBP
Inception date	17 January 2019
Minimum investment	USD 250,000 (GBP equivalent)
Investment horizon	4 years +
Subscriptions/redemptions	Daily
ISIN	LU1922159352
Peer group	Morningstar GBP Allocation 20-40% Equity
Price per share (NAV)	GBP 1.0817

Important Information - All data sourced from Momentum Global Investment Management, J.P. Morgan SE - Luxembourg Branch, Bloomberg Finance L.P. Allocations subject to change. The value of the underlying funds and the income generated from them can go down as well as up and is not guaranteed. Investors may not get back the original amount invested. The value of investments involving exposure to foreign currencies can be affected by currency exchange rate fluctuations. Past performance is not a guide to future performance. Performance is calculated on a total return basis, net of all fees. The Fund is not managed with reference to a benchmark, but its performance may be measured against one. \*Managed internally within Momentum's investment team. Full list of investments available on request.

This is a marketing communication. This document does not provide all the facts needed to make an informed investment decision. Prior to investing, investors should read the Key information Document (KID) and seek professional investment advice where appropriate. KIDs and the Prospectus are available in English at momentum.co.uk.

Harmony Portfolios are sub-funds of the MGF SICAV, which is domiciled in Luxembourg and regulated by the Commission de Surveillance du Secteur Financier. The fund conforms to the requirements of the European UCITS Directive. Either Momentum Global Investment Management Limited (MGIM) or FundRock Management Company S.A., the management company, may terminate arrangements for marketing under the denotification process in the new Cross-border Distribution Directive (Directive EU) 2019/1160. This financial promotion is issued by MGIM, who is the Investment manager, Promoter and Distributer for the MGF SICAV. MGIM is registered in England and Wales No. 03733094. Registered Office: The Rex Building, 62 Queen Street, London EC4R 1EB. MGIM is authorised and regulated by the Financial Conduct Authority No. 232357.