

# Harmony Europe Growth Fund (Class D)

31 October 2024

This is a marketing communication for professional advisors only

# Investment objective\*

The portfolio will be biased to investments in Europe, but could also hold investments outside this region.

The portfolio aims to provide capital growth in Euros but with a reduced level of volatility via strategic exposures to a wide range of asset classes

# **Lead portfolio managers**



Andrew Hardy Director of Investment Management

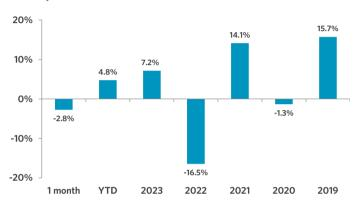


Alex Harvey Senior Portfolio Manager & Investment Strategist



Lorenzo La Posta Portfolio Manager

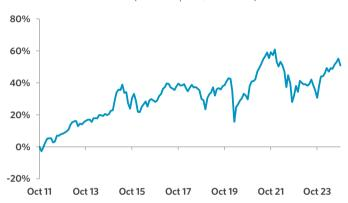
# Fund performance\*\*



#### Cumulative performance (%)\*\*

Performance	Mtd	Ytd	1 yr	3 yrs	5 yrs	Since inception
Cumulative	(2.8)	4.8	15.5	(5.2)	8.8	50.8
Annualised volatility						9.6

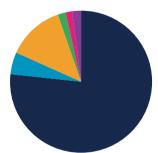
# Cumulative returns (since inception, 28.10.2011) \*\*



#### Discrete annual performance (%)\*\*

Oct 23 - 24	Oct 22 - 23	Oct 21 - 22	Oct 20 - 21	Oct 19 - 20
15.5	(1.1)	(17.1)	22.7	(6.4)

# Strategy allocation



Equities	76.7%
Europe ex-UK equity	44.5%
United Kingdom equity	12.9%
Asia ex-Japan equity	7.2%
North America equity	4.9%
Japan equity	3.5%
Other equity	2.5%
Australasia equity	1.2%
Specialist assets	5.0%
Infrastructure	2.5%
Private equity	1.5%
Property	0.7%
Specialist financials	0.2%

Fixed income	
Emerging market debt	3.5%
Investment grade credit	3.1%
High yield credit	2.0%
Government bonds	2.0%
Asset backed securities	1.6%
Loans	0.8%
Commodities	1.8%
Alternatives	1.5%
Cash & equivalents	2.0%

#### Manager commentary

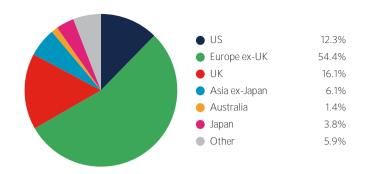
- » In October, the most significant shift was a big rise in bond yields, reversing much of the move in Q3, which meant that bonds had a poor month, in turn weighing on valuations across most asset classes (with the notable exception of gold). Against this backdrop, trading activity was significant in October.
- » We added the Candriam Global High Yield fund, a strategy focused on the higher quality, less cyclical and more sustainable parts of the high yield fixed income universe which, coupled with falling inflation, easier monetary policy and a supportive macroeconomic environment, should deliver strong risk-adjusted returns.
- » Early in the month, we reduced the portfolio's duration by taking profits on some of the US Treasury allocation, which proved timely as bonds kept falling over the subsequent weeks.
- » We exited the First Sentier Japan Focus fund, as the fund is closing and the investment team leaving, and reinvested the proceeds in the Amundi Japan ETF, to keep unchanged our exposure to a market we are tactically positive on.
- » Finally, we took profits on some of our China allocation. After an incredible rally in late September and a consolidation in early October, we thought it prudent to monetize some and reinvest in other areas that had instead been left behind. We remain overweight China though, conscious that the stimuli and the commitment to the stock market we have seen from the Party and the central bank will provide long-term tailwind to the market.

Important Information - All data sourced from Momentum Global Investment Management, J.P. Morgan SE - Luxembourg Branch, Bloomberg Finance L.P. Allocations subject to change. \*There can be no assurance that the Fund will achieve its investment objective. Please refer to the Prospectus for full details of the Fund, its charges, the investment objective and investment policy. \*\*Performance figures comprise two components: i) figures reflect Class D share's returns for the first 5 years after Class D share's inception; ii) Class A share's returns are taken thereafter, to present. Please refer to the Fees and Expenses, Deferred Subscription Charge - Class D section of the Prospectus regarding the conversion to Class A following the five year anniversary of the original subscription into Class D. Past performance is not a guide to future performance.

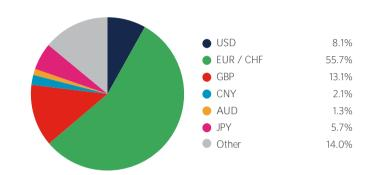
# Portfolio holdings - top 20

Holding	
Robeco QI European Conservative Equities	15.1%
Comgest Growth Europe Opportunities	12.4%
Magallanes European Equity	12.0%
Morgan Stanley Europe Opportunity	9.6%
Curate Global Emerging Markets Equity	4.8%
Robeco QI European Value Equities	4.4%
HSBC Global Emerging Market Government Bond Index	3.5%
Robeco Multi-Factor Global Equity	3.2%
iShares Global Corporate Bond	3.1%
iShares EUR Govt Bond Climate	2.0%
Cash	2.0%
iShares FTSE 100	2.0%
Hereford Bin Yuan Greater China	2.0%
WisdomTree Core Physical Gold ETC	1.8%
Aikya Global Emerging Markets	1.6%
Morant Wright Fuji Yield	1.6%
Amundi MSCI Japan ETF	1.6%
TwentyFour Income	1.6%
iShares Core S&P 500 ETF	1.5%
Neuberger Berman Uncorrelated Strategies	1.5%

# **Geographic allocation**



# **Currency allocation**



Key information	
Investment manager	Momentum Global Investment Management
Currency	EUR
Inception date	28 October 2011
Structure	Part I Luxembourg 2010 Law (UCITS)
Minimum investment	USD 7,500 (EUR equivalent)
Investment horizon	6 years +

MGF AUM	EUR 3,353.1 million
Europe Growth Fund AUM	EUR 16.1 million
Subscriptions/redemptions	Daily
ISIN	LU0651985177
Price per share (NAV)	EUR 1.4039

Deferred Subscription Charge - Class D only

The Fund is permitted to make a charge on the sale of Shares to an investor of 5 per cent of the amount subscribed. The amount of this charge is paid by the Fund at the time of the subscription and is deferred and amortised over a 5-year period. Shareholders of Share Class D see the cost of this charge reflected in a decreased Net Asset Value price of Share Class D.

Should an investor redeem before the 5-year period has elapsed, the Fund is permitted to deduct the remainder of the Deferred Subscription Charge from the redemption proceeds for the benefit of the relevant Fund. The remaining charge will be calculated on a first in, first out basis and pro-rata dependent upon the number of Shares redeemed.

Charges will be applied to the redemption proceeds as below:

	0	, ,	,	,	
<i>&gt;&gt;</i>	Within o	ne year of initia	l subscriptio	on	5%
>>	Between	1 & 2 years of it	nitial subscr	ription	4%
>>	Between	2 & 3 years of i	nitial subsci	ription	3%
>>	Between	3 & 4 years of i	nitial subsc	ription	2%
>>	Between	4 & 5 years of I	nitial subsc	ription	1%
<i>&gt;&gt;</i>	After 5 ye	ears of initial su	bscription		No charge

At the end of the month following the five-year anniversary of the original subscription, once the initial charge is repaid in full to the Fund, any remaining shareholding will be automatically converted to Share Class A.

Please refer to the Deferred Subscription Charge section of the prospectus for further details.

Important Information - All data sourced from Momentum Global Investment Management, J.P. Morgan SE - Luxembourg Branch, Bloomberg Finance L.P. Allocations subject to change. The value of the underlying funds and the income generated from them can go down as well as up and is not guaranteed. Investors may not get back the original amount invested. The value of investments involving exposure to foreign currencies can be affected by currency exchange rate fluctuations. Past performance is not a guide to future performance. Performance is calculated on a total return basis, net of all fees. The Fund is not managed with reference to a benchmark, but its performance may be measured against one. Portfolio holdings include indirect holdings in Momentum GF Global Equity Fund.

This is a marketing communication. This document does not provide all the facts needed to make an informed investment decision. Prior to investing, investors should read the Key information Document (KID) and seek professional investment advice where appropriate. KIDs and the Prospectus are available in English at momentum.co.uk.

Harmony Portfolios are sub-funds of the MGF SICAV, which is domiciled in Luxembourg and regulated by the Commission de Surveillance du Secteur Financier. The fund conforms to the requirements of the European UCITS Directive. Either Momentum Global Investment Management Limited (MGIM) or FundRock Management Company S.A., the management company, may terminate arrangements for marketing under the denotification process in the new Cross-border Distribution Directive (Directive EU) 2019/1160. This financial promotion is issued by MGIM, who is the Investment manager, Promoter and Distributer for the MGF SICAV. MGIM is registered in England and Wales No. 03733094. Registered Office: The Rex Building, 62 Queen Street, London EC4R 1EB. MGIM is authorised and regulated by the Financial Conduct Authority No. 232357.