Harmony Portfolios

Harmony Global Balanced Fund (Class A-C)

28 February 2025

This is a marketing communication for professional advisors only

Investment objective*

The portfolio will be biased to investments in the United States, but could also hold investments outside this country.

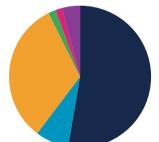
The portfolio aims to provide a balance between capital preservation and capital growth in US dollars with a reduced level of volatility, via strategic exposures to a wide range of asset classes.



Cumulative performance (%) (Class A)

Performance	Mtd	Ytd	1 yr	3 yrs	5 yrs	Since inception
Cumulative	0.1	2.4	9.3	5.6	20.3	67.5
Annualised volatility						9.3

Strategy allocation



Equities	52.7%	Fixed income	32.4%
North America equity	31.3%	Government bonds	13.6%
Europe ex-UK equity	6.1%	Investment grade credit	6.4%
Asia ex-Japan equity	4.2%	Emerging market debt	3.6%
Japan equity	4.0%	High yield credit	2.2%
United Kingdom equity	4.0%	Inflation-linked bonds	2.1%
Australasia equity	1.9%	Asset backed securities	2.0%
Other equity	1.2%	Convertible bonds	1.5%
Specialist assets	7.6%	Loans	1.0%
Infrastructure	3.6%	Commodities	1.7%
Property	2.2%	Alternatives	1.5%
Private equity	1.5%	Cash & equivalents	4.1%
Specialist financials	0.2%		

Lead portfolio managers



Andrew Hardy

Director of Investment

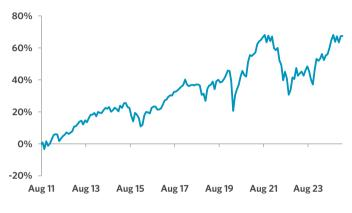
Management





Alex Harvey Lorenzo La Posta Senior Portfolio Manager & Investment Strategist

Cumulative returns (Class A - since inception, 12.08.2011)



Discrete annual performance (%) (Class A)

Feb 24 - 25	Feb 23 - 24	Feb 22 - 23	Feb 21 - 22	Feb 20 - 21
9.3	7.4	(10.1)	1.7	12.0

Manager commentary

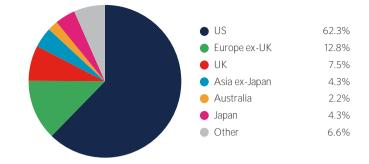
» No changes were made to the portfolio's asset allocation and manager selection.

Important Information - All data sourced from Momentum Global Investment Management, J.P. Morgan SE - Luxembourg Branch. Allocations subject to change. *There can be no assurance that the Fund will achieve its investment objective. Please refer to the Prospectus for full details of the Fund, its charges, the investment objective and investment policy. All performance data relates to Share Class A. Past performance is not a guide to future performance. Performance is calculated on a total return basis, net of all fees.

Portfolio holdings - top 20

Holding	
US Treasury Bonds	10.1%
Robeco QI Global Sustainable Equity	9.9%
Robeco Multi-Factor Global Equity	7.7%
Evenlode Global Equity	7.5%
Lyrical Global Value Equity Strategy	6.8%
Jennison Global Equity Opportunities	6.7%
iShares Global Corporate Bond	6.4%
Cash	4.1%
HSBC Global Emerging Market Government Bond Index	3.6%
iShares EUR Govt Bond Climate	3.5%
Robeco QI Emerging Markets Enhanced Index Equities	3.2%
US TIPS	2.1%
Maple-Brown Abbott Global Infrastructure	2.0%
TwentyFour Income	2.0%
iShares Developed Real Estate Index	2.0%
WisdomTree Core Physical Gold ETC	1.7%
iShares FTSE 100	1.6%
Redwheel Global Convertibles	1.5%
Neuberger Berman Uncorrelated Strategies	1.5%
Hereford Bin Yuan Greater China	1.1%

Geographic allocation



Currency allocation



Key information	
Investment manager	Momentum Global Investment Management
Currency	USD
Inception date	12 August 2011
Structure	Part I Luxembourg 2010 Law (UCITS)
Minimum investment	USD 7,500
Investment horizon	5 years +
MGF AUM	USD 3,440.3 million
USD Balanced Fund AUM	USD 61.2 million

Subscriptions/redemptions	Daily
ISIN A Class	LU0651986068
ISIN B Class	LU0651986142
ISIN C Class	LU0651986225
Price per share (NAV) A Class	USD 1.5309
Price per share (NAV) B Class	USD 1.5275
Price per share (NAV) C Class	USD 1.6192

Important Information - All data sourced from Momentum Global Investment Management, J.P. Morgan SE - Luxembourg Branch. Allocations subject to change. The value of the underlying funds and the income generated from them can go down as well as up and is not guaranteed. Investors may not get back the original amount invested. The value of investments involving exposure to foreign currencies can be affected by currency exchange rate fluctuations. Past performance is not a guide to future performance. Performance is calculated on a total return basis, net of all fees. The Fund is not managed with reference to a benchmark, but its performance may be measured against one. Portfolio holdings include indirect holdings in Momentum GF Global Equity Fund.

This is a marketing communication. This document does not provide all the facts needed to make an informed investment decision. Prior to investing, investors should read the Key information Document (KID) and seek professional investment advice where appropriate. KIDs and the Prospectus are available in English at momentum.co.uk.

Harmony Portfolios are sub-funds of the MGF SICAV, which is domiciled in Luxembourg and regulated by the Commission de Surveillance du Secteur Financier. The fund conforms to the requirements of the European UCITS Directive. Either Momentum Global Investment Management Limited (MGIM) or FundRock Management Company S.A., the management company, may terminate arrangements for marketing under the denotification process in the new Cross-border Distribution Directive (Directive EU) 2019/1160. This financial promotion is issued by MGIM, who is the Investment manager, Promoter and Distributer for the MGF SICAV. MGIM is registered in England and Wales No. 03733094. Registered Office: The Rex Building, 62 Queen Street, London EC4R 1EB. MGIM is authorised and regulated by the Financial Conduct Authority No. 232357.