Harmony Portfolios

Harmony Global Balanced Fund (Class H)

31 January 2025

This is a marketing communication for professional advisors only

Investment objective*

The portfolio will be biased to investments in the United States, but could also hold investments outside this country.

The portfolio aims to provide a balance between capital preservation and capital growth in US dollars with a reduced level of volatility, via strategic exposures to a wide range of asset classes.

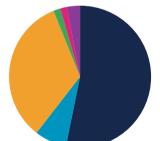
Fund performance**



Cumulative performance (%)**

Performance	Mtd	Ytd	1 yr	3 yrs	5 yrs	Since inception
Cumulative	2.4	2.4	11.2	7.7	20.7	94.1
Annualised volatility						9.4

Strategy allocation



Equities	53.2%	Fixed income	33.4%
North America equity	31.7%	Government bonds	13.3%
Europe ex-UK equity	6.1%	Investment grade credit	6.3%
Asia ex-Japan equity	4.4%	Inflation-linked bonds	3.6%
Japan equity	4.0%	Emerging market debt	3.6%
United Kingdom equity	4.0%	High yield credit	2.2%
Australasia equity	1.9%	Asset backed securities	1.9%
Other equity	1.1%	Convertible bonds	1.5%
Specialist assets	7.3%	Loans	1.0%
Infrastructure	3.5%	Commodities	1.6%
Property	2.1%	Alternatives	1.5%
Private equity	1.5%	Cash & equivalents	3.0%
Specialist financials	0.2%		

Lead portfolio managers





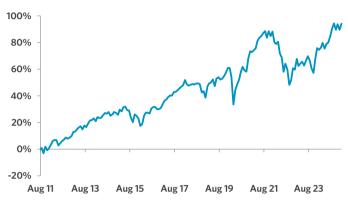


Andrew Hardy Director of Investment Management

Alex Harvev Senior Portfolio Manager & Investment Strategist

Lorenzo La Posta Portfolio Manager

Cumulative returns (since Fund inception, 12.08.2011) **



Discrete annual performance (%)**

Jan 24 - 25	Jan 23 - 24	Jan 22 - 23	Jan 21 - 22	Jan 20 - 21
11.2	4.1	(6.9)	4.2	7.5

Manager commentary

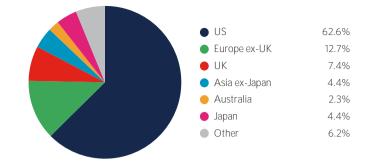
» No changes were made to the portfolio's asset allocation and manager selection.

Important Information - All data sourced from Momentum Global Investment Management, J.P. Morgan SE - Luxembourg Branch. Allocations subject to change. *There can be no assurance that the Fund will achieve its investment objective. Please refer to the Prospectus for full details of the Fund, its charges, the investment objective and investment policy. **Performance figures prior to the Inception date of the Class H share have been simulated to reflect its lower fees by adjusting the Harmony US Dollar Balanced Fund Class A share's past performance. The simulated performance is based on the performance of the longest track record share class since the fund launch. Past performance is not a guide to future performance. Performance is calculated on a total return basis, net of all fees.

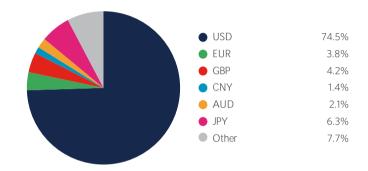
Portfolio holdings - top 20

Holding	
Robeco QI Global Sustainable Equity	10.1%
US Treasury Bonds	9.9%
Robeco Multi-Factor Global Equity	7.8%
Evenlode Global Equity	7.6%
Jennison Global Equity Opportunities	6.9%
Lyrical Global Value Equity Strategy	6.4%
iShares Global Corporate Bond	6.3%
HSBC Global Emerging Market Government Bond Index	3.6%
US TIPS	3.6%
iShares EUR Govt Bond Climate	3.4%
Robeco QI Emerging Markets Enhanced Index Equities	3.1%
Cash	3.0%
Maple-Brown Abbott Global Infrastructure	2.0%
TwentyFour Income	1.9%
iShares Developed Real Estate Index	1.9%
WisdomTree Core Physical Gold ETC	1.6%
Neuberger Berman Uncorrelated Strategies	1.5%
Redwheel Global Convertibles	1.5%
iShares FTSE 100	1.5%
Hereford Bin Yuan Greater China	1.4%

Geographic allocation



Currency allocation



Key information	
Investment manager	Momentum Global Investment Management
Currency	USD
Inception date (Fund)	12 August 2011
Inception date (Class H)	20 October 2020
Structure	Part I Luxembourg 2010 Law (UCITS)

Minimum investment	USD 1,500,000
Investment horizon	5 years +
Subscriptions/redemptions	Daily
ISIN	LU1700370148
Price per share (NAV)	USD 1.1948

Important Information - All data sourced from Momentum Global Investment Management, J.P. Morgan SE - Luxembourg Branch. Allocations subject to change. The value of the underlying funds and the income generated from them can go down as well as up and is not guaranteed. Investors may not get back the original amount invested. The value of investments involving exposure to foreign currencies can be affected by currency exchange rate fluctuations. Past performance is not a guide to future performance. Performance is calculated on a total return basis, net of all fees. The Fund is not managed with reference to a benchmark, but its performance may be measured against one. Portfolio holdings include indirect holdings in Momentum GF Global Equity Fund.

This is a marketing communication. This document does not provide all the facts needed to make an informed investment decision. Prior to investing, investors should read the Key information Document (KID) and seek professional investment advice where appropriate. KIDs and the Prospectus are available in English at momentum.co.uk.

Harmony Portfolios are sub-funds of the MGF SICAV, which is domiciled in Luxembourg and regulated by the Commission de Surveillance du Secteur Financier. The fund conforms to the requirements of the European UCITS Directive. Either Momentum Global Investment Management Limited (MGIM) or FundRock Management Company S.A., the management company, may terminate arrangements for marketing under the denotification process in the new Cross-border Distribution Directive (Directive EU) 2019/1160. This financial promotion is issued by MGIM, who is the Investment manager, Promoter and Distributer for the MGF SICAV. MGIM is registered in England and Wales No. 03733094. Registered Office: The Rex Building, 62 Queen Street, London EC4R 1EB. MGIM is authorised and regulated by the Financial Conduct Authority No. 232357.