

Harmony Global Balanced Fund (Class D USD)

30 May 2025

This is a marketing communication for professional advisors only

Investment objective*

The portfolio will be biased to investments in the United States, but could also hold investments outside this country.

The portfolio aims to provide a balance between capital preservation and capital growth in US dollars with a reduced level of volatility, via strategic exposures to a wide range of asset classes.

Lead portfolio managers



Andrew Hardy Director of Investment Management



Alex Harvey Senior Portfolio Manager & Investment Strategist



Lorenzo La Posta Portfolio Manager

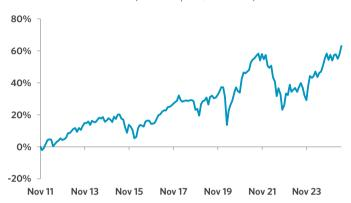
Fund performance**



Cumulative performance (%)**

| Performance | Mtd | Ytd | 1 yr | 3 yrs | 5 yrs | Since inception |
|-----------------------|-----|-----|------|-------|-------|-----------------|
| Cumulative | 3.1 | 5.9 | 11.4 | 15.9 | 29.3 | 63.0 |
| Annualised volatility | | | | | | 9.2 |

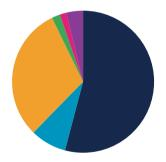
Cumulative returns (since inception, 03.11.2011) **



Discrete annual performance (%)**

| May 24 - 25 | May 23 - 24 | May 22 - 23 | May 21 - 22 | May 20 - 21 |
|-------------|-------------|-------------|-------------|-------------|
| 11.4 | 8.9 | (4.4) | (9.0) | 22.5 |

Strategy allocation



| Equities | 54.1% |
|-----------------------|-------|
| North America equity | 31.6% |
| Europe ex-UK equity | 7.3% |
| Japan equity | 4.1% |
| United Kingdom equity | 4.1% |
| Asia ex-Japan equity | 4.0% |
| Australasia equity | 1.8% |
| Other equity | 1.2% |
| Specialist assets | 8.2% |
| Infrastructure | 3.9% |
| Property | 2.3% |
| Private equity | 1.8% |
| Specialist financials | 0.2% |

| Fixed income | |
|-------------------------|------|
| Government bonds | 9.2% |
| Investment grade credit | 5.4% |
| Inflation-linked bonds | 5.2% |
| Emerging market debt | 3.6% |
| Asset backed securities | 2.2% |
| High yield credit | 2.2% |
| Convertible bonds | 1.6% |
| Loans | 1.1% |
| Commodities | 1.9% |
| Alternatives | 1.5% |
| Cash & equivalents | 3.8% |
| | |

Manager commentary

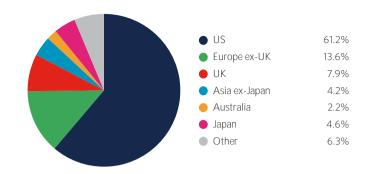
- » In May, markets rallied as fears of a trade war receded, buoyed by positive AI developments. This "TACO" (Trump Always Chickens Out) theme saw US-China tariff de-escalation, boosting equities, particularly US tech giants like Nvidia. However, government debt sustainability concerns in the US, UK, and Japan pushed long-term bond yields to multi-year highs, causing bond markets to struggle. Central banks remain cautious on rate cuts amid resilient economies and persistent inflation. While short-term uncertainty lingers, the corporate sector's strength and the transformative potential of AI provide a more encouraging long-term outlook.
- » Against this backdrop, we implemented two tactical trades in the portfolio.
- » Firstly, in the second half of the month, we reduced some of the equity positions that we had increased allocation to in early April, in the depths of the tariff crash. We had let them successfully run overweight for 6 weeks, after which we thought it prudent to bank the profits and look at opportunities elsewhere.
- » Only a few days later, in fact, we invested in a 30-year inflation-protected US bond. With bond yields spiking and market sentiment probably excessively negative about US fixed income, we thought it prudent to take a contrarian view and took the opportunity to bring the portfolio's interest-rate sensitivity back in line with strategic levels, which increases yield generation and enhances protectiveness.

Important Information - All data sourced from Momentum Global Investment Management, J.P. Morgan SE - Luxembourg Branch. Allocations subject to change. *There can be no assurance that the Fund will achieve its investment objective. Please refer to the Prospectus for full details of the Fund, its charges, the investment objective and investment policy. **Performance figures comprise two components: i) figures reflect Class D share's returns for the first 5 years after Class D share's inception; ii) Class A share's returns are taken thereafter, to present. Please refer to the Fees and Expenses, Deferred Subscription Charge - Class D section of the Prospectus regarding the conversion to Class A following the five year anniversary of the original subscription into Class D. Past performance is not a guide to future performance. Performance is calculated on a total return basis, net of all fees in USD.

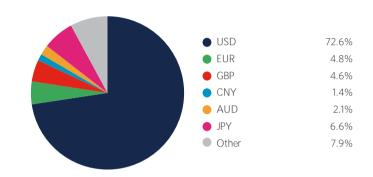
Portfolio holdings - top 20

| Holding | |
|--|-------|
| Robeco QI Global Sustainable Equity | 10.2% |
| Robeco Multi-Factor Global Equity | 7.5% |
| Evenlode Global Equity | 7.3% |
| Lyrical Global Value Equity Strategy | 7.2% |
| Jennison Global Equity Opportunities | 6.6% |
| iShares Global Corporate Bond | 5.4% |
| US Treasury Bonds | 5.3% |
| US TIPS | 5.2% |
| iShares EUR Govt Bond Climate | 3.9% |
| Cash | 3.8% |
| HSBC Global Emerging Market Government Bond Index | 3.6% |
| Robeco QI Emerging Markets Enhanced Index Equities | 3.0% |
| Maple-Brown Abbott Global Infrastructure | 2.2% |
| TwentyFour Income | 2.2% |
| iShares Developed Real Estate Index | 2.0% |
| WisdomTree Core Physical Gold ETC | 1.9% |
| iShares Core MSCI Europe GBP ETF | 1.6% |
| Redwheel Global Convertibles | 1.6% |
| iShares FTSE 100 | 1.5% |
| Neuberger Berman Uncorrelated Strategies | 1.5% |
| | |

Geographic allocation



Currency allocation



| Key information | |
|--------------------|---------------------------------------|
| Investment manager | Momentum Global Investment Management |
| Currency | USD |
| Inception date | O3 November 2011 |
| Structure | Part I Luxembourg 2010 Law (UCITS) |
| Minimum investment | USD 7,500 |
| Investment horizon | 5 years + |

| USD 3,528.9 million |
|---------------------|
| USD 61.5 million |
| Daily |
| LU0651986498 |
| USD 1.5180 |
| |

Deferred Subscription Charge - Class D only

The Fund is permitted to make a charge on the sale of Shares to an investor of 5 per cent of the amount subscribed. The amount of this charge is paid by the Fund at the time of the subscription and is deferred and amortised over a 5-year period. Shareholders of Share Class D see the cost of this charge reflected in a decreased Net Asset Value price of Share Class D.

Should an investor redeem before the 5-year period has elapsed, the Fund is permitted to deduct the remainder of the Deferred Subscription Charge from the redemption proceeds for the benefit of the relevant Fund. The remaining charge will be calculated on a first in, first out basis and pro-rata dependent upon the number of Shares redeemed.

Charges will be applied to the redemption proceeds as below:

| | U | | , | , | |
|-----------------|------------|--------------------|----------------|---------|-----------|
| >> | Within o | ne year of initia | l subscriptio | on | 5% |
| >> | Between | 1 & 2 years of in | nitial subscr | iption | 4% |
| >> | Between | 2 & 3 years of i | nitial subsci | ription | 3% |
| >> | Between | 3 & 4 years of i | initial subsci | ription | 2% |
| >> | Between | 4 & 5 years of i | initial subsc | ription | 1% |
| <i>>></i> | After 5 ye | ears of initial su | ıbscription | | No charge |
| | | | | | |

At the end of the month following the five-year anniversary of the original subscription, once the initial charge is repaid in full to the Fund, any remaining shareholding will be automatically converted to Share Class A.

Please refer to the Deferred Subscription Charge section of the prospectus for further details.

Important Information - All data sourced from Momentum Global Investment Management, J.P. Morgan SE - Luxembourg Branch. Allocations subject to change. The value of the underlying funds and the income generated from them can go down as well as up and is not guaranteed. Investors may not get back the original amount invested. The value of investments involving exposure to foreign currencies can be affected by currency exchange rate fluctuations. Past performance is not a guide to future performance. Performance is calculated on a total return basis, net of all fees in USD. The Fund is not managed with reference to a benchmark, but its performance may be measured against one. Portfolio holdings include indirect holdings in Momentum GF Global Equity Fund.

This is a marketing communication. This document does not provide all the facts needed to make an informed investment decision. Prior to investing, investors should read the Key information Document (KID) and seek professional investment advice where appropriate. KIDs and the Prospectus are available in English at momentum.co.uk.

Harmony Portfolios are sub-funds of the MGF SICAV, which is domiciled in Luxembourg and regulated by the Commission de Surveillance du Secteur Financier. The fund conforms to the requirements of the European UCITS Directive. Either Momentum Global Investment Management Limited (MGIM) or FundRock Management Company S.A., the management company, may terminate arrangements for marketing under the denotification process in the new Cross-border Distribution Directive (Directive EU) 2019/1160. This financial promotion is issued by MGIM, who is the Investment manager, Promoter and Distributer for the MGF SICAV. MGIM is registered in England and Wales No. 03733094. Registered Office: The Rex Building, 62 Queen Street, London EC4R IEB. MGIM is authorised and regulated by the Financial Conduct Authority No. 232357.