

Harmony Global Balanced Fund (Class J)

29 November 2024

This is a marketing communication for professional advisors only

Investment objective*

The portfolio will be biased to investments in the United States, but could also hold investments outside this country.

The portfolio aims to provide a balance between capital preservation and capital growth in US dollars with a reduced level of volatility, via strategic exposures to a wide range of asset classes.

Lead portfolio managers



Andrew Hardy
Director of Investment
Management



Alex Harvey Senior Portfolio Manager & Investment Strategist



Lorenzo La Posta Portfolio Manager

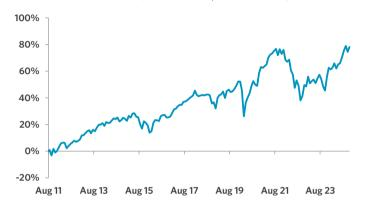
Fund performance**



Cumulative performance (%)**

Performance	Mtd	Ytd	1 yr	3 yrs	5 yrs	Since inception
Cumulative	2.1	9.6	14.7	3.0	19.5	78.2
Annualised volatility						9.4

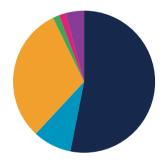
Cumulative returns (since Fund inception, 12.08.2011) **



Discrete annual performance (%)**

Nov 23 - 24	Nov 22 - 23	Nov 21 - 22	Nov 20 - 21	Nov 19 - 20
14.7	3.9	(13.5)	9.2	6.3

Strategy allocation



Equities	53.1%
North America equity	32.1%
Europe ex-UK equity	5.6%
Asia ex-Japan equity	5.4%
United Kingdom equity	3.8%
Japan equity	3.7%
Australasia equity	1.9%
Other equity	0.6%
Specialist assets	8.8%
Infrastructure	4.3%
Property	2.7%
Private equity	1.5%
Specialist financials	0.2%

Fixed income	
Government bonds	10.6%
Investment grade credit	8.2%
Emerging market debt	4.1%
Asset backed securities	2.3%
Inflation-linked bonds	2.0%
High yield credit	2.0%
Loans	1.7%
Commodities	
Alternatives	1.5%
Cash & equivalents	4.2%

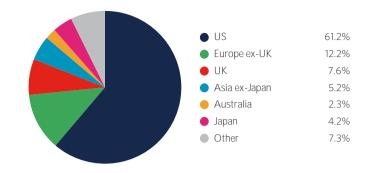
Manager commentary

- » In November, US markets significantly outperformed the rest of the world, with the S&P 500 reaching a new record high and delivering its strongest monthly performance of 2024. European sovereign bonds also fared well as investors anticipated accelerated rate cuts from the ECB. However, there were some areas of weakness. French assets lagged due to concerns over the country's budget, while the Euro experienced its sharpest decline against the US dollar in 18 months, driven by speculation about potential new tariffs. Additionally, the dollar's strength, coupled with broader weakness in other regions, led to negative returns for nearly all non-USD denominated risk assets in USD terms during the month.
- » Against this backdrop, we left asset allocation and manager selection unchanged.

Portfolio holdings - top 20

Holding	
Robeco QI Global Sustainable Equity	10.6%
iShares Global Corporate Bond	8.2%
US Treasury Bonds	7.8%
Robeco Multi-Factor Global Equity	7.4%
Jennison Global Equity Opportunities	5.5%
Cash	4.2%
HSBC Global Emerging Market Government Bond Index	4.1%
Curate Global Emerging Markets Equity	4.1%
Morgan Stanley Global Sustain	3.0%
Morgan Stanley Global Brands	3.0%
iShares EUR Govt Bond Climate	2.8%
Maple-Brown Abbott Global Infrastructure	2.5%
iShares Developed Real Estate Index	2.5%
Lyrical US Value Equity	2.3%
TwentyFour Income	2.3%
US TIPS	2.0%
Sequoia Economic Infrastructure Income	1.7%
Curate Global Growth Equity	1.7%
Curate Global Value Equity	1.7%
Curate Global Quality Equity	1.6%

Geographic allocation



Currency allocation



Key information	
Investment manager	Momentum Global Investment Management
Currency	USD
Inception date (Fund)	12 August 2011
Inception date (Class J)	not yet launched
Structure	Part I Luxembourg 2010 Law (UCITS)

USD 7,500
5 years +
Daily
LU2062918938
not yet launched

Important Information - All data sourced from Momentum Global Investment Management, J.P. Morgan SE - Luxembourg Branch, Bloomberg Finance L.P. Allocations subject to change. The value of the underlying funds and the income generated from them can go down as well as up and is not guaranteed. Investors may not get back the original amount invested. The value of investments involving exposure to foreign currencies can be affected by currency exchange rate fluctuations. Past performance is not a guide to future performance. Performance is calculated on a total return basis, net of all fees. The Fund is not managed with reference to a benchmark, but its performance may be measured against one. Portfolio holdings include indirect holdings in Momentum GF Global Equity Fund.

This is a marketing communication. This document does not provide all the facts needed to make an informed investment decision. Prior to investing, investors should read the Key information Document (KID) and seek professional investment advice where appropriate. KIDs and the Prospectus are available in English at momentum.co.uk.

Harmony Portfolios are sub-funds of the MGF SICAV, which is domiciled in Luxembourg and regulated by the Commission de Surveillance du Secteur Financier. The fund conforms to the requirements of the European UCITS Directive. Either Momentum Global Investment Management Limited (MGIM) or FundRock Management Company S.A., the management company, may terminate arrangements for marketing under the denotification process in the new Cross-border Distribution Directive (Directive EU) 2019/1160. This financial promotion is issued by MGIM, who is the Investment manager, Promoter and Distributer for the MGF SICAV. MGIM is registered in England and Wales No. 03733094. Registered Office: The Rex Building, 62 Queen Street, London EC4R 1EB. MGIM is authorised and regulated by the Financial Conduct Authority No. 232357.