Harmony Global Growth Fund (Class H)

29 November 2024

This is a marketing communication for professional advisors only

Investment objective*

The portfolio will be biased to investments in the United States, but could also hold investments outside this country.

The investment objective is to provide capital growth in US dollar terms but with a reduced level of volatility, via strategic exposures to a wide range of asset classes.

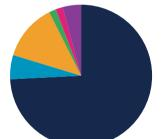
Fund performance**



Cumulative performance (%)**

Performance	Mtd	Ytd	1 yr	3 yrs	5 yrs	Since inception
Cumulative	2.5	13.2	18.8	6.5	30.8	137.8
Annualised volatility						11.9

Strategy allocation



Equities	74.2%	Fixed income	12.9%
North America equity	46.6%	Emerging market debt	3.9%
Europe ex-UK equity	7.9%	Investment grade credit	3.0%
Asia ex-Japan equity	7.5%	High yield credit	2.1%
Japan equity	5.2%	Government bonds	2.0%
United Kingdom equity	4.9%	Asset backed securities	1.0%
Australasia equity	1.2%	Loans	0.9%
Other equity	0.9%	Commodities	1.6%
Specialist assets	5.5%	Alternatives	1.6%
Infrastructure	2.5%	Cash & equivalents	4.2%
Private equity	1.5%		
Property	1.2%		
Specialist financials	0.2%		

Lead portfolio managers



Andrew Hardy

Director of Investment

Management



Alex Harvey

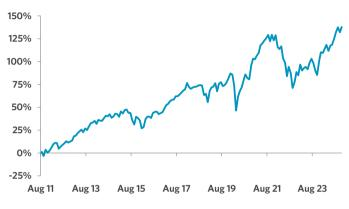
Senior Portfolio Manager

& Investment Strategist



Lorenzo La Posta Portfolio Manager

Cumulative returns (since Fund inception, 12.08.2011) **



Discrete annual performance (%)**

Nov 23 - 24	Nov 22 - 23	Nov 21 - 22	Nov 20 - 21	Nov 19 - 20
18.8	6.2	(15.6)	14.1	7.7

Manager commentary

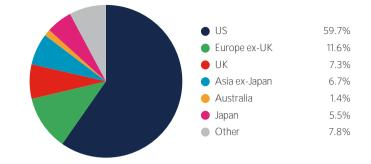
- In November, US markets significantly outperformed the rest of the world, with the S&P 500 reaching a new record high and delivering its strongest monthly performance of 2024. European sovereign bonds also fared well as investors anticipated accelerated rate cuts from the ECB. However, there were some areas of weakness. French assets lagged due to concerns over the country's budget, while the Euro experienced its sharpest decline against the US dollar in 18 months, driven by speculation about potential new tariffs. Additionally, the dollar's strength, coupled with broader weakness in other regions, led to negative returns for nearly all non-USD denominated risk assets in USD terms during the month.
- » Against this backdrop, we left asset allocation and manager selection unchanged.

Important Information - All data sourced from Momentum Global Investment Management, J.P. Morgan SE - Luxembourg Branch, Bloomberg Finance L.P. Allocations subject to change. *There can be no assurance that the Fund will achieve its investment objective. Please refer to the Prospectus for full details of the Fund, its charges, the investment objective and investment policy. **Performance figures prior to the Inception date of the Class H share have been simulated to reflect its lower fees by adjusting the Harmony US Dollar Growth Fund Class A share's past performance. The simulated performance is based on the performance of the longest track record share class since the fund launch. Past performance is not a guide to future performance.

Portfolio holdings - top 20

Holding	
Robeco QI Global Sustainable Equity	17.6%
Jennison Global Equity Opportunities	10.3%
Morgan Stanley Global Sustain	9.4%
Robeco Multi-Factor Global Equity	7.4%
Cash	4.2%
Lyrical Global Value Equity Strategy	4.2%
Curate Global Emerging Markets Equity	4.1%
HSBC Global Emerging Market Government Bond Index	3.9%
iShares Global Corporate Bond	3.0%
Lyrical US Value Equity	2.9%
iShares FTSE 100	1.9%
Curate Global Growth Equity	1.8%
Curate Global Value Equity	1.8%
Hereford Bin Yuan Greater China	1.8%
Curate Global Quality Equity	1.7%
WisdomTree Core Physical Gold ETC	1.6%
Neuberger Berman Uncorrelated Strategies	1.6%
Aikya Global Emerging Markets	1.3%
Morant Wright Fuji Yield	1.2%
Jupiter Financial Contingent Capital	1.1%

Geographic allocation



Currency allocation



Key information	
Investment manager	Momentum Global Investment Management
Currency	USD
Inception date (Fund)	12 August 2011
Inception date (Class H)	10 February 2017
Structure	Part I Luxembourg 2010 Law (UCITS)

Minimum investment	USD 1,500,000
Investment horizon	6 years +
Subscriptions/redemptions	Daily
ISIN	LU1508133011
Price per share (NAV)	USD 1.5765

Important Information - All data sourced from Momentum Global Investment Management, J.P. Morgan SE - Luxembourg Branch, Bloomberg Finance L.P. Allocations subject to change. The value of the underlying funds and the income generated from them can go down as well as up and is not guaranteed. Investors may not get back the original amount invested. The value of investments involving exposure to foreign currencies can be affected by currency exchange rate fluctuations. Past performance is not a guide to future performance. Performance is calculated on a total return basis, net of all fees. The Fund is not managed with reference to a benchmark, but its performance may be measured against one. Portfolio holdings include indirect holdings in Momentum GF Global Equity Fund.

This is a marketing communication. This document does not provide all the facts needed to make an informed investment decision. Prior to investing, investors should read the Key information Document (KID) and seek professional investment advice where appropriate. KIDs and the Prospectus are available in English at momentum.co.uk.

Harmony Portfolios are sub-funds of the MGF SICAV, which is domiciled in Luxembourg and regulated by the Commission de Surveillance du Secteur Financier. The fund conforms to the requirements of the European UCITS Directive. Either Momentum Global Investment Management Limited (MGIM) or FundRock Management Company S.A., the management company, may terminate arrangements for marketing under the denotification process in the new Cross-border Distribution Directive (Directive EU) 2019/1160. This financial promotion is issued by MGIM, who is the Investment manager, Promoter and Distributer for the MGF SICAV. MGIM is registered in England and Wales No. 03733094. Registered Office: The Rex Building, 62 Queen Street, London EC4R 1EB. MGIM is authorised and regulated by the Financial Conduct Authority No. 232357.