Harmony Portfolios

Harmony Sterling Growth Fund (Class A-C)

31 January 2025

momentum global investment management

This is a marketing communication for professional advisors only

Investment objective*

The portfolio will be biased to investments in the United Kingdom, but could also hold investments outside this country.

The portfolio aims to provide capital growth in sterling terms but with a reduced level of volatility, via strategic exposures to a wide range of asset classes

Fund performance (Class A)



Cumulative performance (%) (Class A)

Performance	Mtd	Ytd	1 yr	3 yrs	5 yrs	Since inception
Cumulative	2.8	2.8	9.1	2.1	10.2	92.4
Annualised volatility						9.2

Strategy allocation

Equi Un



Equities	72.1%	Fixed income	15.7%
United Kingdom equity	54.3%	Government bonds	4.0%
Asia ex-Japan equity	6.5%	Emerging market debt	3.7%
North America equity	3.5%	Convertible bonds	2.3%
Europe ex-UK equity	2.7%	High yield credit	2.1%
Japan equity	2.6%	Investment grade credit	1.4%
Other equity	1.8%	Asset backed securities	1.1%
Australasia equity	0.7%	Loans	1.1%
Specialist assets	8.5%	Commodities	1.6%
Private equity	4.9%	Alternatives	1.5%
Infrastructure	2.2%	Cash & equivalents	0.6%
Property	1.2%		
Specialist financials	0.3%		

Lead portfolio managers



Andrew Hardy

Director of Investment

Management



Alex Harvey

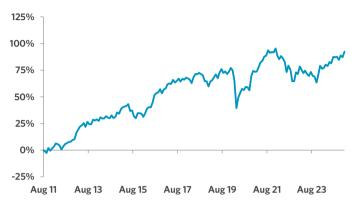
Senior Portfolio Manager

& Investment Strategist



Lorenzo La Posta Portfolio Manager

Cumulative returns (Class A - since inception, 12.08.2011)



Discrete annual performance (%) (Class A)

Jan 24 - 25	Jan 23 - 24	Jan 22 - 23	Jan 21 - 22	Jan 20 - 21
9.1	(1.2)	(5.3)	8.6	(0.6)

Manager commentary

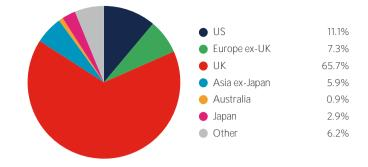
» No changes were made to the portfolio's asset allocation and manager selection.

Important Information - All data sourced from Momentum Global Investment Management, J.P. Morgan SE - Luxembourg Branch. Allocations subject to change. *There can be no assurance that the Fund will achieve its investment objective. Please refer to the Prospectus for full details of the Fund, its charges, the investment objective and investment policy. All performance data relates to Share Class A. Past performance is not a guide to future performance. Performance is calculated on a total return basis, net of all fees.

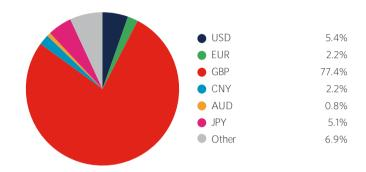
Portfolio holdings - top 20

Holding	
UK Direct Equities [*]	16.2%
IFSL Evenlode Income	16.1%
iShares FTSE 100	9.4%
TM Redwheel UK Equity Income	9.0%
HSBC Global Emerging Market Government Bond Index	3.7%
Robeco QI Emerging Markets Enhanced Index Equities	3.7%
iShares Core MSCI Europe GBP ETF	2.7%
Redwheel Global Convertibles	2.3%
Jennison Global Equity Opportunities	2.2%
iShares Core S&P 500 ETF	2.0%
Robeco Multi-Factor Global Equity	2.0%
US Treasury Bonds	1.8%
WisdomTree Core Physical Gold ETC	1.6%
Hereford Bin Yuan Greater China	1.5%
Neuberger Berman Uncorrelated Strategies	1.5%
iShares Global Corp Bond	1.4%
Amundi MSCI Japan ETF	1.2%
Morant Wright Fuji Yield	1.2%
Schroder Emerging Markets Value	1.1%
Candriam Global High Yield	1.1%

Geographic allocation



Currency allocation



Key information	
Investment manager	Momentum Global Investment Management
Currency	GBP
Inception date	12 August 2011
Structure	Part I Luxembourg 2010 Law (UCITS)
Minimum investment	USD 7,500 (GBP equivalent)
Investment horizon	6 years +
MGF AUM	GBP 3,490.3 million
Sterling Growth Fund AUM	GBP 51.4 million

Subscriptions/redemptions	Daily
ISIN A Class	LU0651985680
ISIN B Class	LU0651985763
ISIN C Class	LU0651985847
Price per share (NAV) A Class	GBP 1.9669
Price per share (NAV) B Class	GBP 1.9822
Price per share (NAV) C Class	GBP 1.8816

Important Information - All data sourced from Momentum Global Investment Management, J.P. Morgan SE - Luxembourg Branch. Allocations subject to change. The value of the underlying funds and the income generated from them can go down as well as up and is not guaranteed. Investors may not get back the original amount invested. The value of investments involving exposure to foreign currencies can be affected by currency exchange rate fluctuations. Past performance is not a guide to future performance. Performance is calculated on a total return basis, net of all fees. The Fund is not managed with reference to a benchmark, but its performance may be measured against one. Portfolio holdings include indirect holdings in Momentum GF Global Equity Fund. Amanged internally within Momentum's investment team. Full list of investments available on request.

This is a marketing communication. This document does not provide all the facts needed to make an informed investment decision. Prior to investing, investors should read the Key information Document (KID) and seek professional investment advice where appropriate. KIDs and the Prospectus are available in English at momentum.co.uk.

Harmony Portfolios are sub-funds of the MGF SICAV, which is domiciled in Luxembourg and regulated by the Commission de Surveillance du Secteur Financier. The fund conforms to the requirements of the European UCITS Directive. Either Momentum Global Investment Management Limited (MGIM) or FundRock Management Company S.A., the management company, may terminate arrangements for marketing under the denotification process in the new Cross-border Distribution Directive (Directive EU) 2019/1160. This financial promotion is issued by MGIM, who is the Investment manager, Promoter and Distributer for the MGF SICAV. MGIM is registered in England and Wales No. 03733094. Registered Office: The Rex Building, 62 Queen Street, London EC4R 1EB. MGIM is authorised and regulated by the Financial Conduct Authority No. 232357.